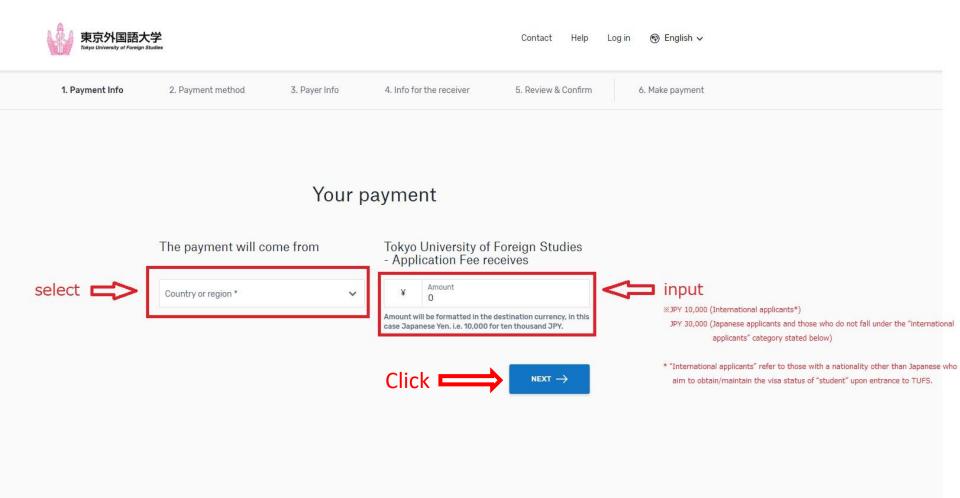
1) Access to https://www.flywire.com/pay/tufs/ and click "START YOUR PAYMENT" (Tokyo University of Foreign Studies – Application Fee)

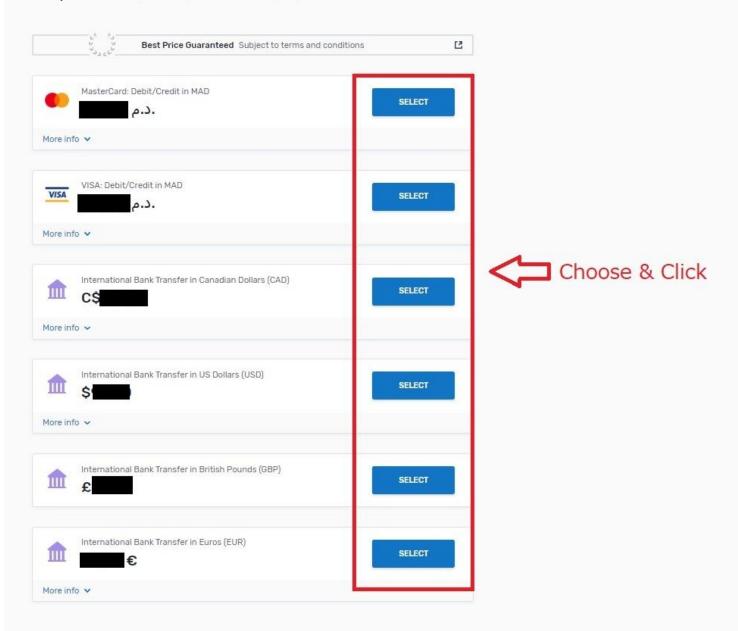
| 国際社会学部 | 国際社会学部 【3年次編入】/ School of International and Area Studies (K) 【Transfer Students in the Third year】 Admission fee |
|-----------------|--|
| 国際日本学部 | 国際日本学部 【3年次編入】/ School of Japan Studies (J) 【Transfer Students in the Third year】 TOEIC IP TEST fee |
| 言語文化学部 | 言語文化学部 【3年次編入】/ School of Language and Culture Studies (G) 【Transfer Students in the Third year】 TOEIC IP TEST fee |
| 国際社会学部 | 国際社会学部 【3年次編入】/ School of International and Area Studies (K) 【Transfer Students in the Third year】 TOEIC IP TEST fee |
| Tokyo Universit | y of Foreign Studies - Application Fee START YOUR PAYMENT |
| | y of Foreign Studies - Short Stay Program ,000 in the Amount section according to your Invoice. START YOUR PAYMENT |
| Tokyo Universit | y of Foreign Studies - Dormitory fee start your payment |

2) Proceed as follows

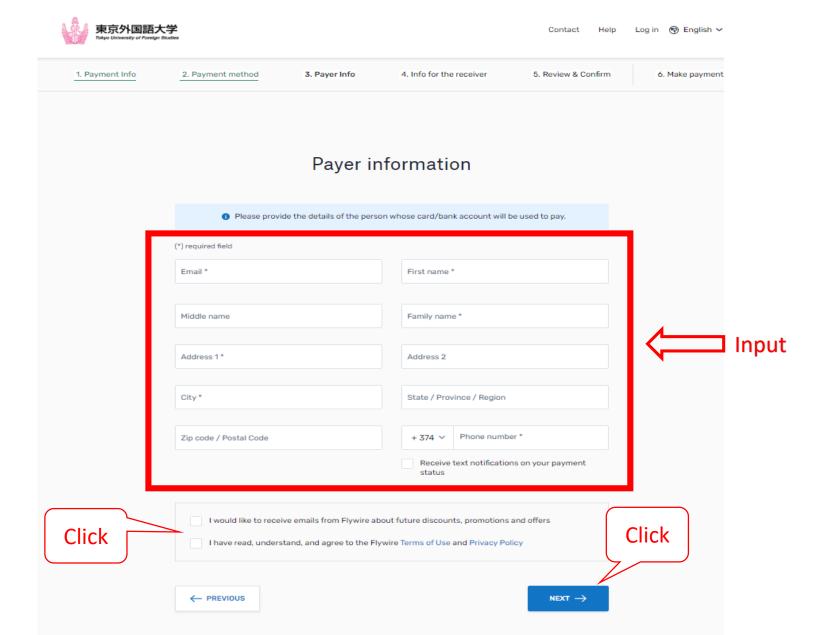


3) Select your preferred payment method

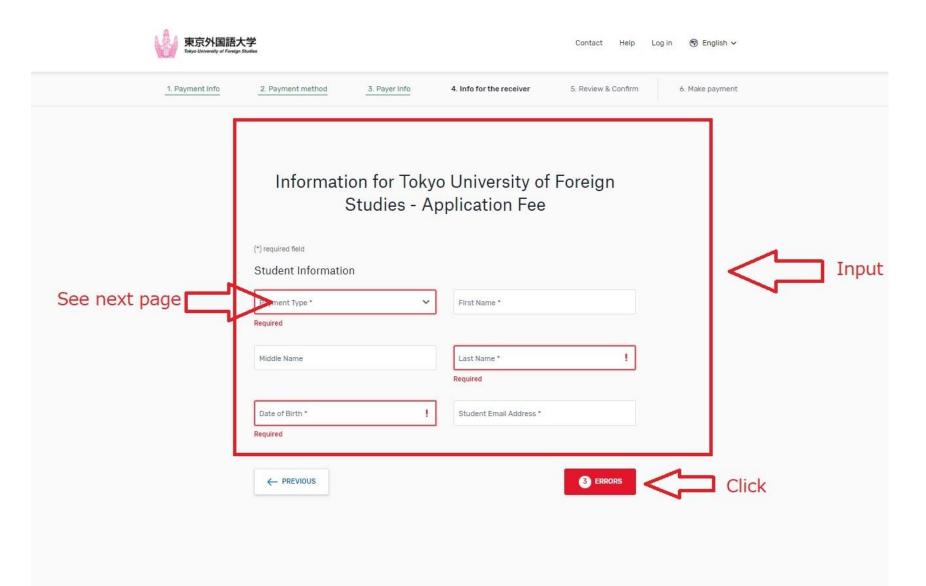
← PREVIOUS



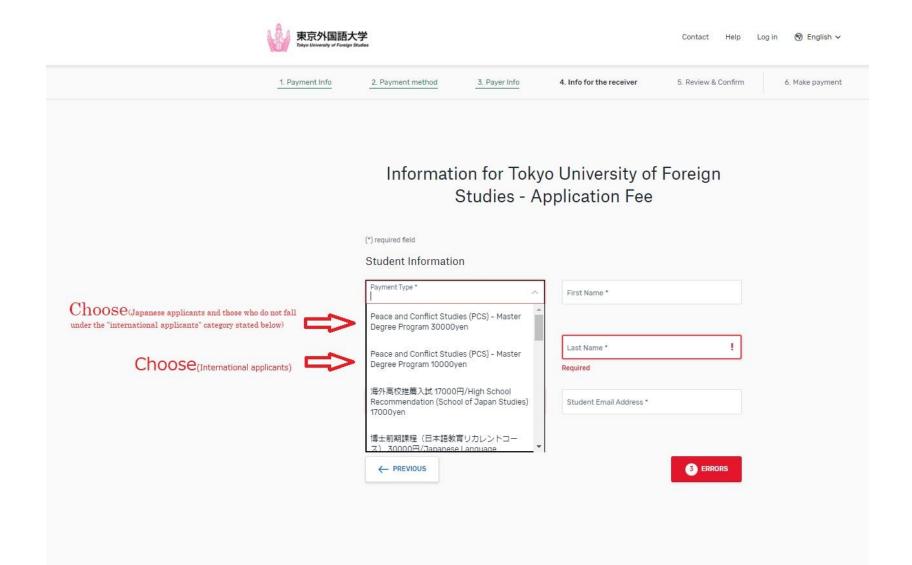
4) Input your information



5)Input information for Tokyo University of Foreign Studies – Application Fee




5') *Reference – Payment Type



6) Review information that you have entered

*Subsequent pages are for entering payment information.



7) Further procedure

- If you choose "international bank transfer", you will be instructed to complete the bank transfer to the designated Flywire account. Include the copy of the confirmation of the bank transfer in the application package. (If you already sent out the package, send it via email to the Global Admissions Office (gao@tufs.ac.jp)
- If you choose "credit card", you will receive an email confirming the payment. Print out the email and include it in the application package. (If you already sent out the package, send it via email to the Global Admissions Office (gao@tufs.ac.jp)